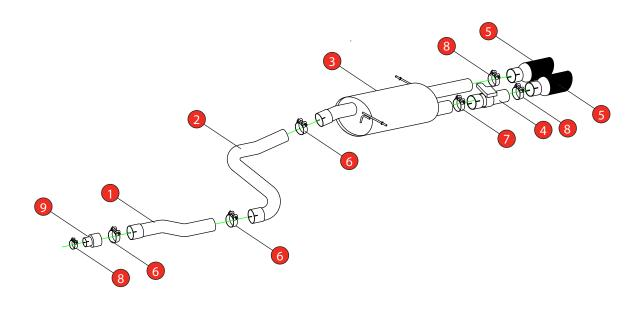




| Car | Ford Fiesta ST MK8 | Part No. | SFDS089C |
|-------|--|----------|----------------------|
| Year | 2018-Current | Fit Kits | 331FK |
| Notes | Where not supplied use original fittings. The original exhaust requires cutting. Valve requires lubricating every 3-4 months with WD40 | Features | Pipe Diameter:- 70mm |


Estimated Fitting Time: 60 Minutes



| NO. | PART NO. | DESCRIPTION | QTY | |
|---------|------------|-----------------------------------|-----|--|
| 1 | 1291FD | Centre Section | 1 | |
| 2 | 1292FD | Link Pipe | 1 | |
| 3 | 1293FD | Rear Silencer | 1 | |
| 4 | 1299FD | Valved Trim Connecting Pipe | 1 | |
| 5 | Z023.10056 | Black Ceramic Coated Daytona Trim | 2 | |
| Fit Kit | | | | |
| 6 | Z016.10063 | 72mm H/D Clamp | 3 | |
| 7 | Z016.10070 | 66mm H/D Clamp | 1 | |
| 8 | Z016.10064 | 63-68mm Clamp | 3 | |
| 9 | AD03 | Adaptor | 1 | |
| 10 | Z017.12783 | Valve Spring | 1 | |
| 11 | Z016.10057 | Mounting Rubber | 3 | |

| E-MARK | N/A | |
|------------|------------|--|
| DATE | 05/07/2019 | |
| ISSUE | 04 | |
| AUTHORISED | D Marshall | |

NOTE: ENSURE SCORPION SYSTEM IS CLEAR OF MOVING PARTS AND ALL ORIGINAL FUNCTIONS WORK CORRECTLY.






SCORPION // FITTING INSTRUCTIONS





| Car | Ford Fiesta ST MK8 | Part No. | SFDS089C |
|-------|--|----------|----------------------|
| Year | 2018-Current | Fit Kits | 331FK |
| Notes | Where not supplied use original fittings. The original exhaust requires cutting. Valve requires lubricating every 3-4 months with WD40 | Features | Pipe Diameter:- 70mm |

Estimated Fitting Time: 60 Minutes

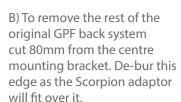




Before removing the original system disconnect the exhaust valve.

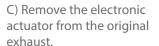
To remove the original exhaust the system requires cutting in two places.

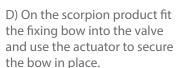
A) To remove the rear silencer vou need to cut 100mm back from the centre of the bend going over the rear axel. (In the centre of the straight length of pipe).



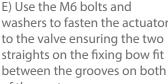
















F) Replace the rear three moutuing rubbers with the uprated rubbers supplied in the fit kit.











